DMX 333DC



DMX 333DC

(OMLINK)

The OMX 333 model series are simple DIN rail mountable programmable transmitters.

Type OMX 333DC is designed for measurements of higher DC and AC voltage and current, easily adjustable in the instrument's menu..

The instrument is based on a single-chip microcontroller with a 16-bit A/D and D/A converter, which provides good accuracy, stability and ease of use.



PROGRAMMABLE ISOLATED TRANSMITTER

- RANGE: ±0,5/±1/±5 A ±25/±50/±100/±200/±400 V
- DIGITAL FILTERS, TARE, LINEARIZATION
- OUTPUT: 0/4...20 mA/0...5 mA/0...2/5/10 V/±10 V
- GALVANIC SEPARATION: 2,5 kVAC
- POWER SUPPLY 10...30 VDC/24 VAC
- Option
 Comparators Data output

OMX 333DC

DC VOLTMETER AND AMMETER

OPERATION

Instrument can be controlled by two push buttons and a DIP switch located on the front panel. When frequent changes of settings are needed, we recomend the use of OM Link interface, which in conjunction with free control SW alows for modification and storage of all instrument's settings and also for firmware upload (using OM Ling cable) from a PC.

The above mentioned SW can also be used for visualisation and archiving of measured values from a number of instruments via the RS 485 line.

All settings are stored in the EEPROM memory (they hold even after the instrument is switched off).

OPTION

COMPARATORS are assigned to monitor two limit values with relay output. The limits have adjustable hysteresis within the full range of the display as well as selectable delay of the switch-on in the range of 0...99,9 s. Reaching the preset limits is signalled by LED and simultaneously by the switch-on of the relevant relay.

DATA OUTPUTS are for their rate and accuracy suitable for transmission of the measured data for further projection or directly into the control systems. We offer an isolated RS485 with ASCII protocol.

STANDARD FUNCTIONS

PROGRAMMABLE INPUT

Setting: manual, in menu it is possible to set for both limit values of the input signal arbitrary AV conversion as well as type of the analog output

ANALOG OUTPUT

Type: isolated, programmable with a resolution of 16 bit, rate < 0,2 ms Ranges: $0...2/5/10 \text{ V/}\pm10 \text{ V}$, 0...5 mA/0/4...20 mA (comp. < 600 Ω)

FUNCTIONS


Linearization: through linear interpolation in 25 points (solely via OM Link) Tare: designed to reset display upon non-zero input signal

DIGITAL FILTERS

Exponential average: from 2...100 measurements Rounding: setting the projection step for display

EXTERNAL CONTROL

Hold: display/instrument blocking Lock: control keys blocking Tare: activation and tare resetting



TECHNICAL DATA

Input 5	
Input 5	
Input 5	
Input 5	
Input 1	
tare activation	

INSTRUMENT ACCURACY

TK: 50 ppm/°C Accuracy: ±0,15% of range (for 20 m/s) Rate: 0,5...80 measur/s Overload capacity: 2x; 10x (f < 30 ms) - not for > 200 V and 5 A Digital filters: exponential average, rounding Functions: Tare Linearization: through linear interpolation in 25 points OM Link: Company communication interface for operation, setting and update of instruments. Watch-dog: reset after 500 ms Calibration: at 25°C and 40 % r.h.

COMPARATOR

Type: digital, menu adjustable, contact switch-on < 50 ms Hysteresis mode: switching limit, hysteresis band,Lim ±1/2 Hys.* and time (0...99,9 s) determining the switching delay Mode READY - output switching signals flawless status Mode Error - output switching signals error status Output: 1...2x Form A relays (250 VAC/30 VDC, 3 A); 1...2x open collector (30 VDC/100 mA)

DATA OUTPUTS

Protocol: ASCII Data format: 8 bit + no parity + 1 stop bit [ASCII] Rate: 600...230 400 Baud RS 485: isolated, addressing (max. 31 instruments)

ANALOG OUTPUTS

 Type: isolated, programmable with a 16 bit D/A converter, type and range are selectable in menu

 Non-linearity: 0,1% of range

 Tk: 15 pm/°C

 Rate: response to change of value < 1 ms</td>

 Ranges: 0...2/5/10 V, ±10 V, 0...5 mA, 0/4...20 mA

 (comp. < 600 0/12 V)</td>

 Ripple: 6 mV residual ripple at output voltage of 10 V

POWER SUPPLY

Range: 10...30 VDC/24 VAC, ±10 %, PF \geq 0,4, $I_{\rm STP}\!<$ 40 A/1 ms, isolated Consumption: < 2 W/2 VA

MECHANIC PROPERTIES

Material: PA 66, incombustible UL 94 VO, blue Dimensions: 25 x 79 x 90,5 (w x h x d) Installation: on DIN rail, width 35 mm

OPERATING CONDITIONS

 Connector terminal blocks, section < 1,5 mm²</td>

 Stabilization period: within 15 minutes after switch-on

 Working temperature: 20°...60°C

 Storage temperature: 20°...80°C

 Protection: IP20

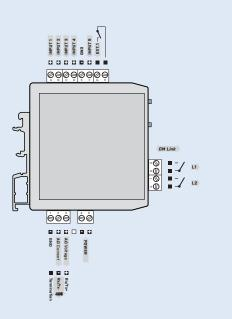
 El. safety: EN 61010-1, A2


 Dielectric strength: 2,5kV per 1 min test between pow. supply, inputs and outputs

 Insulation resistance: for pollution degree II, measuring cat. III power supply > 550 V (PI), 255 V (DI)

 EMC: EN 61326-1

CONNECTION





Basic configuration of the instrument is indicated in bold.

PI - Primary insulation, DI - Double insulation